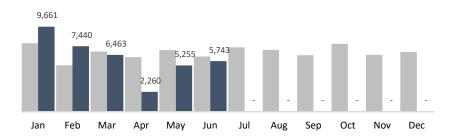
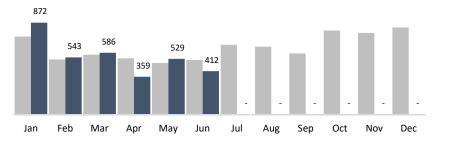
| June 2020 Summary Report | | | | | | | | | | | | | |
|--|---------|---------|---------------------|---------|--------|-----------------------------|---------|-----|---------------------|-----|-----|------------------------|-----|
| Historic BID | | | | | | | | | | | | | |
| HISTORIC CHRYSALIS a noprofit organization Changing Lives Through Jobs | | | 5,743 Trash Bags | | | 412 Graffiti Tags | | | 3,983 Bulk Items | | | 68 Pressure Washing | |
| BUSINESS IMPROVEMENT DISTRICT | YTD | Jan | Feb | Mar | Apr | May | Jun | Jul | Aug | Sep | Oct | Nov | Dec |
| Trash Bags | 36,822 | 9,661 | 7,440 | 6,463 | 2,260 | 5,255 | 5,743 | - | - | - | - | - | - |
| Trash Weight | 846,906 | 222,203 | 171,120 | 148,649 | 51,980 | 120,865 | 132,089 | - | - | - | - | - | - |
| Graffiti Tags | 3,301 | 872 | 543 | 586 | 359 | 529 | 412 | - | - | - | - | - | - |
| Bulk Items | 25,841 | 7,671 | 5,337 | 4,175 | 1,345 | 3,330 | 3,983 | - | - | - | - | - | - |
| PW Hours | 468 | 90 | 90 | 84 | 68 | 68 | 68 | - | - | - | - | - | - |

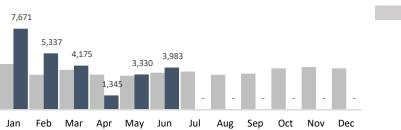
Trash Bags

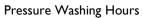


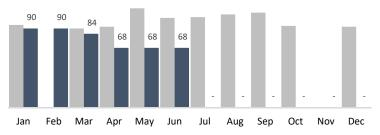













June 2020 Summary Report

Historic BID







June 2020 Summary Report

Historic BID



| Day | Pressure Washing Assignment | Hours | | | |
|-----------|--|-------|--|--|--|
| 6/3/2020 | Main from north of 7th to 5th - east side. 5th from Main to Los Angeles - both sides. | | | | |
| 6/7/2020 |) Farmer's Market | | | | |
| 6/7/2020 | Hotspots from Supervisor | | | | |
| 6/7/2020 | Broadway from 8th to 9th - west side. Hill from 9th to 8th - east side. 8th from Broadway to Hill - south side. 9th from Hill to Broadway - north side. | | | | |
| 6/8/2020 | Olympic from Blackstone Alley to Hill - north side. Hill from Olympic to 9th - east side. 9th from Hill to Blackstone Alley - south side. | | | | |
| 6/10/2020 | Hotspots from Supervisor | 2 | | | |
| 6/14/2020 | Hotspots from Supervisor | 6 | | | |
| 6/14/2020 | Farmer's Market | 2 | | | |
| 6/15/2020 | Hotspots from Supervisor | 3 | | | |
| 6/21/2020 | 4th from Spring to Los Angeles - south side. Spring from 4th to 5th - east side. 5th from Spring to Main - north side. | | | | |
| 6/21/2020 | Farmer's Market | 2 | | | |
| 6/21/2020 | Hotspots from Supervisor | | | | |
| 6/22/2020 | Hotspots from Supervisor | | | | |
| 6/22/2020 | 4th from Broadway to Spring - south side. Spring from 4th to 6th - west side. 6thfrom Broadway to Spring - north side. | | | | |
| 6/24/2020 | 4/2020 4/2020 4/2020 from Lindley alley to Broadway - north side. | | | | |

Thanks for doing business with us!

June 2020 Summary Report

Historic BID



| | Day | Pressure Washing Assignment | Hours | | | |
|---|-----------|--|-------|--|--|--|
| 5 | 6/26/2020 | Hot spots from Supervisor | 8 | | | |
| | 6/28/2020 | Farmer's Market | 2 | | | |
| | 6/28/2020 | Hot spots from Supervisor | 2 | | | |
| | 6/28/2020 | Spring from 5th to 6th - east side. 6th from Spring to Main - north side. Main from 6th to 5th - west side. 5th from Main to Spring - south side. | | | | |
| | 6/29/2020 | Hot spots from Supervisor | 3 | | | |